


# **PERMEABLE PAVERS**



NDS Permeable Pavers are a sustainable alternative to traditional paving methods. The end result looks identical to a regular turf area or gravel road, but can support anything from heavy vehicles such as a firetruck to daily vehicle parking.

#### Benefits

**Strong.** Offering a high load-bearing capacity, NDS Permeable Pavers feature hexagonal cells that connect together to form a flexible grid system capable of handling significant structural loads when placed on a proper structural base.

Easy. Grass and Gravel Paver options are available in large rolls for easy installation.

Smart. Reduces demands put on landscape drainage systems.

Beautiful. Surfaces remain intact and are more pleasing aesthetically than traditional hardscaping.

Environmentally Friendly. Permeable surfaces eliminate or reduce stormwater runoff.

- Stormwater filters naturally through subsurface, reducing pollutants
- Urban Heat Island effect is mitigated as turf does not absorb as much heat energy as traditional hardscapes
- Contributes to LEED credits
- Made of up to 100% recycled plastic



# TUFFTRACK<sup>®</sup> GRASSROAD PAVER



**Tufftrack® Grassroad Pavers** are manufactured in rigid 24" square panels for maximum strength. With a compressive strength of 98,770 psf, Tufftrack® pavers stabilize the soil to support heavy vehicles like fire trucks while allowing turf to grow. Manufactured from 100% recycled HDPE, these turf pavers are a sustainable solution for areas of high traffic that might otherwise be covered with traditional asphalt or concrete.

Tufftrack<sup>®</sup> Grassroad Pavers<sup>®</sup> are 24" x 24" rigid panels featuring a tongue and groove latching system that easily connect without extra pieces or tools. The product is made of up to 100% recycled HIPP with UV inhibitors. Tufftrack<sup>®</sup> Grassroad Pavers<sup>®</sup> have an ultimate compression load rating of 98,770 psf (empty) or 685 psi (empty).

### **Ideal Applications**

- Fire lanes
- Emergency vehicle access roads
- Truck maintenance and equipment yards
- Construction entrance soil stabilization
- Truck & cart wash-down areas
- RV & boat access and parking

- Residential driveways
- Parking lots
- Overflow parking lots



# Specifications

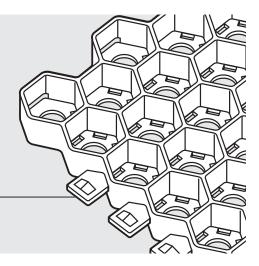
**Tufftrack® TT-24 is available in:** 24" x 24" panels, 1.5" thick




Empty cells have a compressive strength of

#### 98,770 psf

Tongue-and-groove latching system provides quick and secure connections between panels – no special tools needed!





Part No.	Description	Color	Pkg. Qty./ Pallet Qty.	Wt. Ea. Lbs.	Product Class
TT-24	24" x 24" Tufftrack <sup>®</sup> Grassroad Pavers	Black	1/132	4.00	55GP

#### EZ ROLL<sup>™</sup> & HONOR ROLL<sup>™</sup> GRASS PAVERS



EZ Roll<sup>™</sup> Grass Pavers feature hexagonal cells that protect the root zone and prevent soil compaction, allowing healthy grass to thrive in areas that would traditionally have impervious hardscaping installed.

EZ Roll<sup>TM</sup> Grass Pavers are honeycombed rolled grass pavers that are comprised of 24" x 24" x 1" panels. The product is made of up to 100% recycled HDPE material with UV inhibitors. Panels are available in pre-assembled rolls, and multiple panels and rolls easily connect together with a series of locking joints. EZ Roll Grass Pavers have an ultimate compression load rating of 57,888 psf "empty."

#### **Ideal Applications**

- · Golf cart paths
- · Residential driveways
- Parking lots



Roadway shoulders

• Emergency vehicle or service access roads - Also an effective solution for erosion control on slopes and in swales



Honor Roll™ Cemetery Pavers feature a flat headstone stabilization solution for cemeteries dealing with the effect of differential settling.

# **Specifications**

#### EZ Roll™ Grass Paver

3.96 ft. x 24 ft. rolls -96 square feet total

3.96 ft. x 150 ft. rolls -600 square feet total

(150 ft. +/- 2 ft. on the length and 3.96 ft. +/- 1/2 in. for width using 76 panel pairs total)

#### Honor Roll™

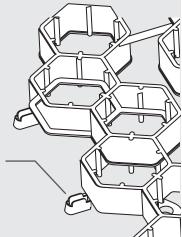
13 in. x 150 ft. rolls - 158.3 square feet total 18 in. x 150 ft. rolls - 226.5 square feet total

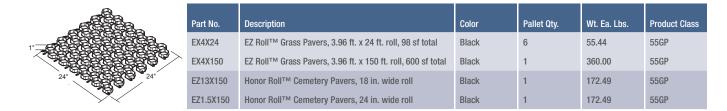
Empty cells have a compressive strength of 57,888 psf

Product ships in large

rolls for easy rollout

Easy to connect locking tabs on sides and ends





### EZ ROLL™ GRAVEL PAVERS



**EZ Roll™ Gravel Pavers** preserve permeability and help maintain the look and functionality of a gravel road. Made with 100% recycled materials, they also minimize surface water runoff and present an attractive and sustainable alternative to traditional concrete or asphalt.

NDS EZ Roll<sup>™</sup> Gravel Pavers are a high quality injection molded, plastic rolled gravel paver structure of linked and nested honeycomb cells. The product is made from up to 100% recycled HPDE plastic with UV inhibitors. Pavers come in pre-assembled rolls, and a lateral snap lock latching system securely connects paver panels together to create an integral paver mat. Pavers must have an ultimate compression load rating of 66,000 psf (empty).

Empty cells have a

compressive strength of

### **Ideal Applications**

- Golf cart paths
- Service roads
- Jogging tracks
- Bike paths

- RV & boat access & parking
- Residential driveways
- Parking lots
- Roadway shoulders

- Firelanes
- · Emergency vehicle access roads
- Truck maintenance and equipment yards
- Construction entrance soil stabilization also an effective solution for erosion control on slopes & in swales

#### Specifications

A continuous piece of geotextile fabric prevents migration of base and infill materials yet is porous to allow for the filtration of stormwater runoff.

**Available in four colors** for design flexibility. Crushed or decomposed granite, limestone and pea gravel are just some of the fill material options that work well with EZ Roll<sup>™</sup> Gravel.



**EZ Roll™ Gravel Paver** 4 ft. x 150 ft. rolls – 577 square feet total

(150 ft. +/- 2 ft. on the length and3.87 ft. +/- 1/2 in. for widthusing 76 panel pairs total)

57,888 psf	
	a
Product ships in large	
rolls for easy rollout	K
Easy to connect locking -	
tabs on sides and ends	B

ALC: NO	Part No.	Description	Color	Pkg. Qty.	Wt. Ea. Lbs.	Product Class
	GP4X150	EZ Roll™ Gravel Pavers, 3.87 ft. x 150 ft. roll, 577 sf total	Black	1	360.00	55GP
	GP4X150G	EZ Roll™ Gravel Pavers, 3.87 ft. x 150 ft. roll, 577 sf total	Gray	1	360.00	55GP
	GP4X150R	EZ Roll™ Gravel Pavers, 3.87 ft. x 150 ft. roll, 577 sf total	Brick Red	1	360.00	55GP
	GP4X150T	EZ Roll™ Gravel Pavers, 3.87 ft. x 150 ft. roll, 577 sf total	Tan	1	360.00	55GP
	GPSTAKE	EZ Roll™ Gravel Paver Stake	Raw Steel	60	23.40	55GP

## **EZ MARKER™ PARKING DELINEATORS**



Pa EZ

EZ

Used with EZ Roll<sup>™</sup> Grass and Gravel Pavers, NDS **EZ Marker<sup>™</sup>** is a modular solution to outlining driving lanes, parking stalls, and fire lanes. After the pavers have been unrolled, pinned, and secured, EZ Marker snaps into the appropriate empty cells to outline whatever pattern necessary to properly direct vehicular traffic.

EZ Marker<sup>™</sup> Parking Delineators increase safety and organization by strategically directing parking lot traffic. Delineators are a great way to guide motorists around hazards and to their final parking destination. Used in conjunction with EZ Roll<sup>™</sup> Grass and Gravel Permeable Pavers they provide a simple and effective solution for managing parking lot traffic. EZ Marker<sup>™</sup> is durable, tamper-resistant and built to last. Available in various colors to suit any traffic need including grass or gravel parking and fire line access.

### Specifications

- 2.7" hexagonal shape
- 0.40" profile above paver grade
- Molded polypropylene, impact copolymer

Part No.	Description	Color
ZMARKER	EZ Roll <sup>™</sup> Parking Delineator	White
ZMARKER-B	EZ Roll <sup>™</sup> Parking Delineator	Blue
ZMARKER-R	EZ Roll <sup>™</sup> Parking Delineator	Red
ZMARKER-Y	EZ Roll™ Parking Delineator	Yellow

• 300 PSI class "C" compressive strength

• Self-cleaning: Raised dome design prevents debris from sticking

· Easy clip-in installation